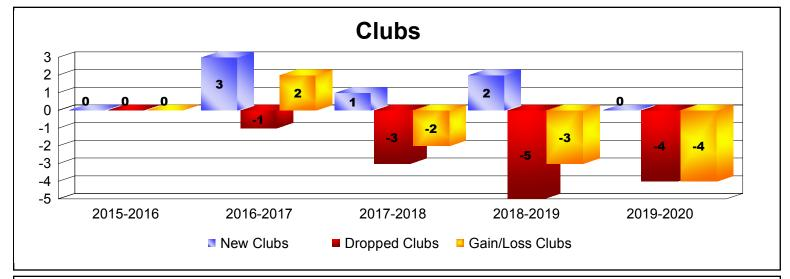
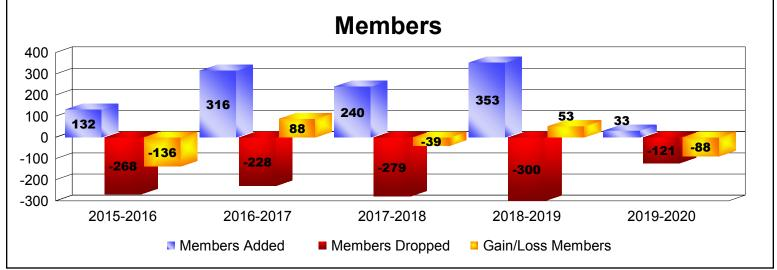
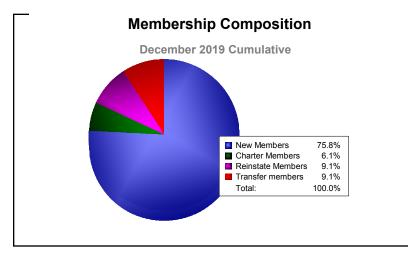
District LC 5

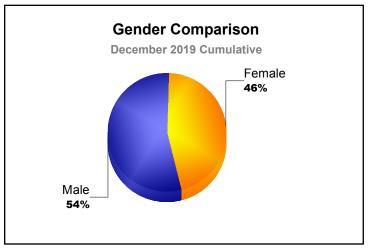
As of December 2019 Cumulative

Year	New Clubs	Dropped Clubs	Gain/ Loss Clubs	New Members	Charter Members	Reinstate Members	Transfer Members	Total Member Added	Total Members Dropped	Gain/ Loss Members
2015-2016	0	0	0	122	3	6	1	132	-268	-136
2016-2017	3	-1	2	222	76	6	12	316	-228	88
2017-2018	1	-3	-2	177	35	11	17	240	-279	-39
2018-2019	2	-5	-3	266	58	12	17	353	-300	53
2019-2020	0	-4	-4	25	2	3	3	33	-121	-88
Average	1	-3	-1	162	35	8	10	215	-239	-24









MBR0065 Page 1 of 1 1/6/2020 4:32:07AM